

1N4148W

Technical Data Data Sheet N0571, Rev. D



1N4148W FAST SWITCHING DIODE



Features

- Small Package
- Low Reverse Current
- Fast Switching Speed
- Surface Mount Package Ideally Suited for Automatic Insertion
- This is a Pb Free Device
- All SMC parts are traceable to the wafer lot
- Additional testing can be offered upon request

Circuit Diagram



Mechanical Data

- Case: SOD-123, Molded Plastic
- Terminals: Plated Leads Solderable per MIL-STD-202, Method 208
- Polarity: Cathode Band
- Marking: T4
- Weight: 0.01 grams(approx)

Maximum Ratings @T_A=25°C unless otherwise specified

Characteristic	Symbol	Limits	Unit
Peak Repetitive Reverse Voltage Working Peak Reverse Voltage DC Blocking Voltage	V _{RRM} V _{RWM} V _R	75	V
RMS Reverse Voltage	V _{R(RMS)}	53	V
Forward Continuous Current	IF	300	mA
Average Rectified Output Current	lo	150	mA
Non-Repetitive Peak Forward Surge Current @t=8.3ms	I _{FSM}	2.0	А
Power Dissipation	PD	400	mW
Typical Thermal Resistance, Junction to Ambient	R _{0JA}	315	°C/W
Junction Temperature Range	TJ	-55 to +125	°C
Storage Temperature Range	Tstg	-55 to +150	°C

http://www.smc-diodes.com - sales@ smc-diodes.com •



Technical Data Data Sheet N0571, Rev. D

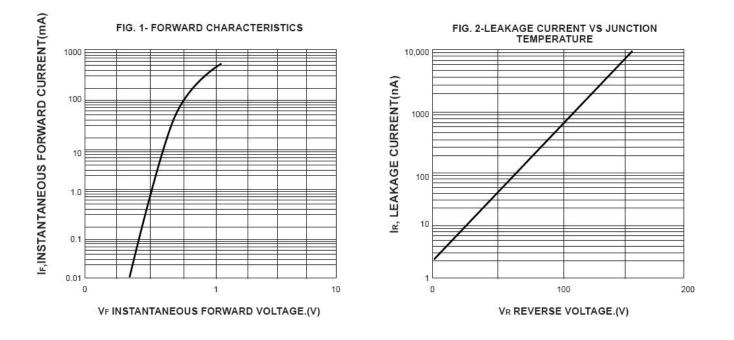




Electrical Characteristics @T_A=25°C unless otherwise specified

Characteristic	Symbol	Min	Max	Units	Test Condition
Forward Voltage	Vfm	-	0.715 0.855 1.00 1.25	V	©I _F =1mA @I _F =10mA @I _F =50mA @I _F =150mA
Reverse Leakage Current	I _{RM}	-	2.5 25	uA nA	@V _R =75V @V _R =20V
Capacitance	Ст	-	2	pF	V _R =0V, f=1.0MHz
Reverse Recovery Time	trr	-	4	ns	I _F =I _R =10mA I _π =0.1XI _R ,R _L =100Ω

Ratings and Characteristics Curves

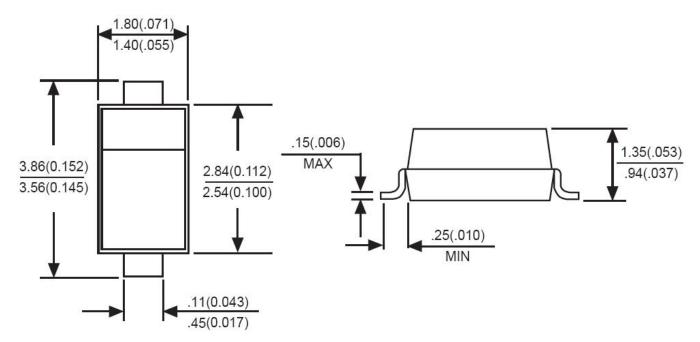




Technical Data Data Sheet N0571, Rev. D

RoHS 🗭

Mechanical Dimensions SOD-123(Millimeters/Inches)



Ordering Information

Device	Package	Shipping
1N4148W	SOD-123 (Pb-Free)	3000pcs / reel

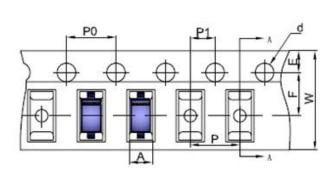
For information on tape and reel specifications, including part orientation and tape sizes, please refer to our tape and reel packaging specification.

Marking Diagram



T4 = Marking code

Carrier Tape Specification SOD-123



SYMBOL	Millimeters			
STIVIDUL	Min.	Max.		
A	1.80	1.90		
В	3.89	3.99		
С	1.52	1.62		
d	1.45	1.65		
E	1.65	1.85		
F	3.40	3.60		
Р	3.90	4.10		
P0	3.90	4.10		
P1	1.90	2.10		
W	7.90	8.30		

• China - Germany - Korea - Singapore - United States •

m

http://www.smc-diodes.com - sales@ smc-diodes.com •

A-A



Technical Data Data Sheet N0571, Rev. D



DISCLAIMER:

1- The information given herein, including the specifications and dimensions, is subject to change without prior notice to improve product characteristics. Before ordering, purchasers are advised to contact the SMC Diode Solutions sales department for the latest version of the datasheet(s).

2- In cases where extremely high reliability is required (such as use in nuclear power control, aerospace and aviation, traffic equipment, medical equipment, and safety equipment), safety should be ensured by using semiconductor devices that feature assured safety or by means of users' fail-safe precautions or other arrangement.

3- In no event shall SMC Diode Solutions be liable for any damages that may result from an accident or any other cause during operation of the user's units according to the datasheet(s). SMC Diode Solution assumes no responsibility for any intellectual property claims or any other problems that may result from applications of information, products or circuits described in the datasheets.
 4- In no event shall SMC Diode Solutions be liable for any failure in a semiconductor device or any secondary damage resulting from use

at a value exceeding the absolute maximum rating.

5- No license is granted by the datasheet(s) under any patents or other rights of any third party or SMC Diode Solutions.
6- The datasheet(s) may not be reproduced or duplicated, in any form, in whole or part, without the expressed written permission of SMC Diode Solutions.

7- The products (technologies) described in the datasheet(s) are not to be provided to any party whose purpose in their application will hinder maintenance of international peace and safety nor are they to be applied to that purpose by their direct purchasers or any third party. When exporting these products (technologies), the necessary procedures are to be taken in accordance with related laws and regulations..